COR71007





Item no. COR710071-0400

## **General Product Information**

Dimensions LxWxH 510x84x79 cm

Age group

Play capacity (users)

Colour options







The Embankment Tunnel Slide is extremely attractive. It makes children loop up hill and slide down again and again. The Embankment Tunnel Slide could be the main attraction in a playground. Apart from the immense thrill of sliding, the Embankment Tunnel Slide also give children support in developing important motor skills. Children train the sense of space and

balance. These are important when managing the world securely, avoiding falls and accidents. Gaining the courage to go down the steep tunnel adds a sweet sensation of achievement when sliding the Embankment Tunnel Slide. This is a social-emotional benefit, which is further enhanced by the cooperation and turn taking skills that children train when entering.

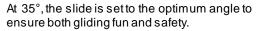
The width of the slide invites rides with friends. The slide mouth is extra long to add a feeling of security.



COR71007









Catering to different terrains, the embankment slides are available in 9 lengths from 1 - 3m.

Item no. COR710071-0400		
Installation Information		
Max. fall height	10	0 cm
Safety surfacing area	22.	2 m²
Numbers of installers (persons)		2
Total installation time	2.0	
Excavation volume	0.70 m³	
Concrete volume	0.36 m³	
Footing depth (standard)	100 cm	
Shipment weight and a second	370 kg	
Anchoring options	In-ground	✓
Warranty Information		
Stainless steel slide	10 years	
Spare parts guaranteed	10 years	

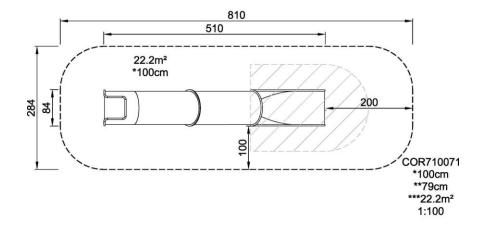


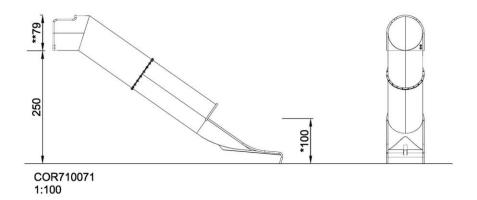
COR71007



\* Max fall height| \*\* Total height| \*\*\* Safety surfacing area

\* Max fall height | \*\* Total height





COR71007









# **Tunnel slide**

Physical: sliding develops spatial awareness and a sense of balance. Furthermore, the core muscles are trained when sitting upright going down.

Social-Emotional: empathy stimulated by turn-taking.

Cognitive: young children develop their understanding of space, speed and distances when

sliding down quickly.



COR71007



PHYSICAL Joy of movement: motor skills, muscle, cardio and bone density



SOCIAL-EMOTIONAL Joy of being together: teamwork, tolerance and sense of belonging



COGNITIVE
Joy of learning:
curiosity, understanding of causal
relationships and knowledge of the world



CREATIVE Joy of creating: co-creation and experimenting with materials



### BALANCE

To balance is to stay upright when walking or standing on a surface that makes this challenging (e.g. a wobbly, inclined, or narrow surface).



### HANG IN ARMS

To hang in arms is the act of carrying the body with the hands or arms, possibly to traverse to another platform or play item.



### SENSORY

To sense is the act of taking in information with the sensory system: seeing, feeling, hearing or sensing with the body.



### BOUNCE

To bounce is the act of bouncing on a responsive, flexible, elastic or tensile surface.



#### JUMP

To jump is the act of jumping up or down on a hard surface.



#### SLIDE

To slide is the act of moving fast downwards seated on a slide.



#### CLIMB

To climb is the act of moving upwards, crosscoordinating arms and legs, on a vertical or inclined surface or net.



#### PULL

To pull is the act of pulling an item towards you or you towards an item with one or both hands, or possibly using the entire body.



#### SOCIALIZE

To socialize is the act of meeting, communicating or cooperating in an activity that stimulates and facilitates social interaction.



#### CONSTRUCT

To construct is the act of creating new patterns, shifting items or materials to new positions or constructing with materials that can be transformed or manipulated.



#### PUSH

To push is the act of pushing an item away from you with one or both hands, possibly with the entire body.



#### SPIN

To spin involves a fast, repeated horizontal or vertical turn of the body on a piece of equipment that facilitates the movement.



### CRAWL

To crawl is the movement of moving forwards or backwards, cross-coordinating arms and legs, on a horizontal or slightly inclined surface.



#### ROCK

To rock is the action of rocking back and forth, or sideways, on e.g. a piece of spring equipment.



#### SWAY

To sway is the movement of swaying back and forth, or around, lying, seated or possibly standing, in a pendulant or circular movement, e.g. on a hammock or on a rope.



#### DRAMATIC PLAY

Dramatic play is motivated through play items that stage a frame, place or environment for acting out make believe or role play scenarios.



#### ROTATE

To rotate involves a vertical or horizontal slower paced turn of the body, facilitated by a piece of equipment.



#### **SWING**

To swing is the movement of swinging back and forth, or in circular movement, seated, standing or lying, in an unhindered arc.



#### **GLIDE**

To glide is the act of moving from one point to another without shifting the feet, in a horizontal or vertical movement, in a seated, lying or standing position, letting gravity do the work.



#### **RULES PLAY**

Rules play is motivated through play items that suggest games-with-rules, cooperation and team work, e.g. tic-tac-toe, timers or ball games.



#### WONDER

To wonder is motivated through play items that make children need and use their logical, abstract or creative thinking skills, as well as their memory.